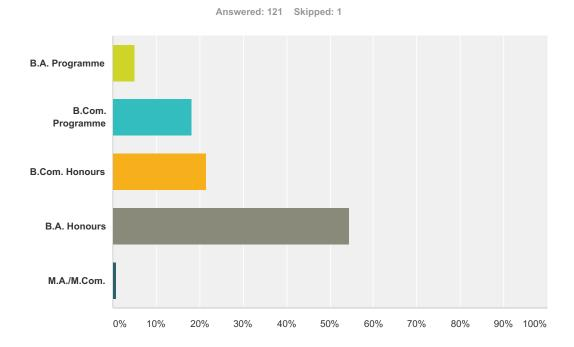
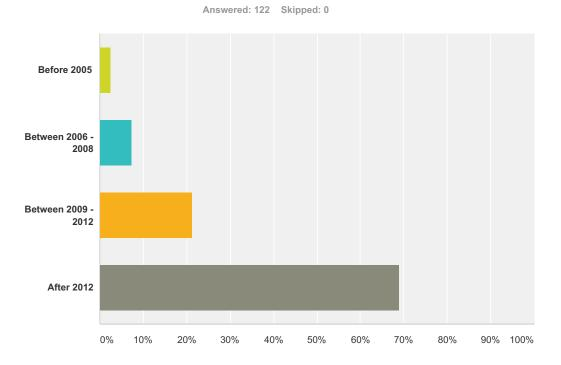
Q1 Name:

Answered: 120 Skipped: 2



Q2 Course attended:

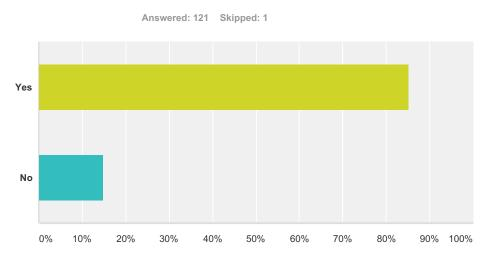
Answer Choices	Responses	
B.A. Programme	4.96%	6
B.Com. Programme	18.18%	22
B.Com. Honours	21.49%	26
B.A. Honours	54.55%	66
M.A./M.Com.	0.83%	1
Total		121



Q3 Year of Graduation:

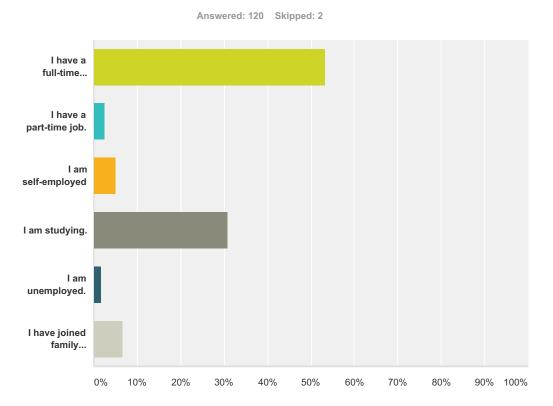
Answer Choices	Responses
Before 2005	2.46% 3
Between 2006 - 2008	7.38% 9
Between 2009 - 2012	21.31% 26
After 2012	68.85% 84
Total	122

Q4 Did you pursue higher education/professional course after passing out from the College?



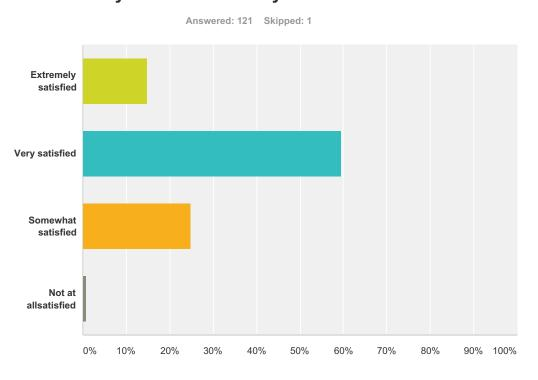
Answer Choices	Responses	
Yes	85.12%	103
No	14.88%	18
Total		121

4 / 11



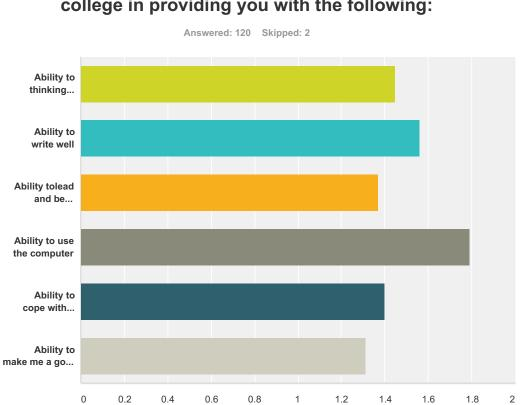
Q5 Your current status:

Answer Choices	Responses	
I have a full-time salary job.	53.33%	64
I have a part-time job.	2.50%	3
I am self-employed	5.00%	6
I am studying.	30.83%	37
I am unemployed.	1.67%	2
I have joined family business.	6.67%	8
Total		120



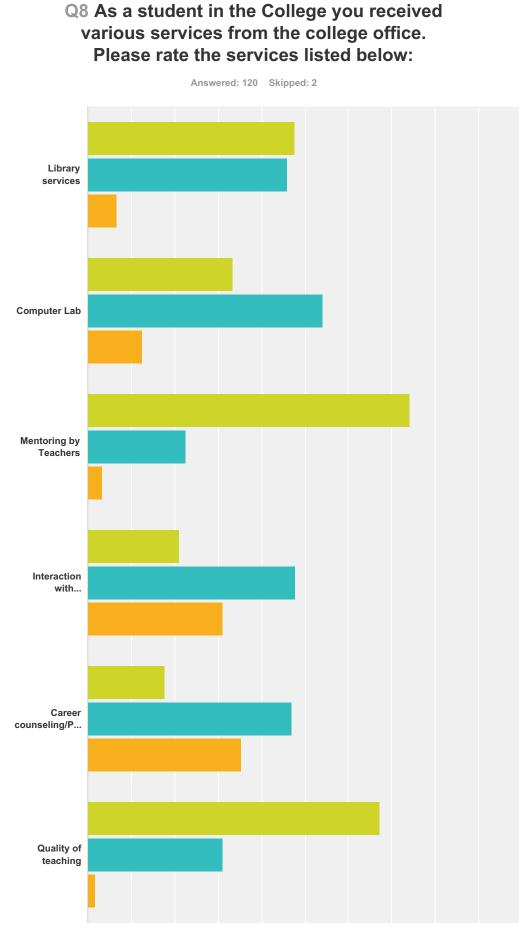
Q6 How satisfied are you with the progress you have made in your career?

Answer Choices	Responses
Extremely satisfied	14.88% 18
Very satisfied	59.50% 72
Somewhat satisfied	24.79% 30
Not at allsatisfied	0.83% 1
Total	121



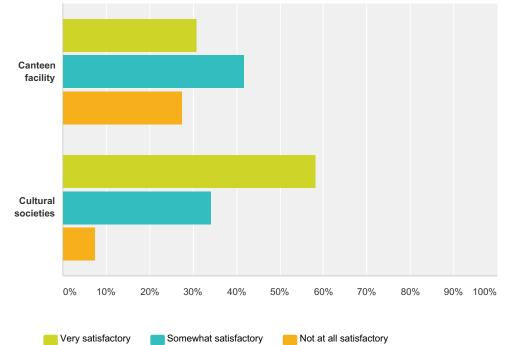
Q7 How would you rate the effectiveness of	
college in providing you with the following:	

	Effective	Somewhat effective	Not effective	Total	Weighted Average
Ability to thinking critically	60.83%	33.33%	5.83%		
	73	40	7	120	1.45
Ability to write well	51.26%	41.18%	7.56%		
	61	49	9	119	1.56
Ability tolead and be aproductiveteam member	70.59%	21.85%	7.56%		
	84	26	9	119	1.37
Ability to use the computer	42.74%	35.90%	21.37%		
	50	42	25	117	1.79
Ability to cope with complex moral and ethical issues	67.23%	25.21%	7.56%		
	80	30	9	119	1.40
Ability to make me a good citizen	74.58%	19.49%	5.93%		
	88	23	7	118	1.31



SurveyMonkey

SGNDKC Alumni Survey 2016

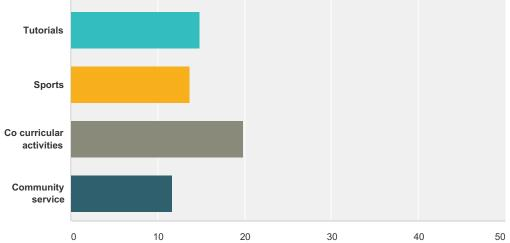


Very satisfactory

Not at all satisfactory

	Very satisfactory	Somewhat satisfactory	Not at all satisfactory	Total
Library services	47.50%	45.83%	6.67%	
	57	55	8	12
Computer Lab	33.33%	54.17%	12.50%	
	40	65	15	1:
Mentoring by Teachers	74.17%	22.50%	3.33%	
	89	27	4	1
Interaction with administrative staff	21.01%	47.90%	31.09%	
	25	57	37	1
Career counseling/Placement	17.65%	47.06%	35.29%	
	21	56	42	1
Quality of teaching	67.23%	31.09%	1.68%	
	80	37	2	1
Canteen facility	30.83%	41.67%	27.50%	
	37	50	33	1
Cultural societies	58.33%	34.17%	7.50%	
	70	41	9	1

Q9 In your opinion what percent of time should a student spend on different activities in college: (Total to be hundred) Answered: 113 Skipped: 9



Answer Choices	Average Number	Total Number	Responses
Class room teaching	42	4,746	113
Tutorials	15	1,586	107
Sports	14	1,495	109
Co curricular activities	20	2,236	113
Community service	12	1,237	106
Total Respondents: 113			

10 / 11

Q10 What suggestions would you like to offer for improvement in the functioning of the College?

Answered: 94 Skipped: 28