

SRI GURU NANAK DEV KHALSA COLLEGE

(UNIVERSITY OF DELHI) Dev Nagar, New Delhi-110005.

Phone: 28729399 Fax: 011-28728909 E-mail: principal@sgndkc.du.ac.in

<u>Ref. No.</u> Dated:-____

NOTICE

SEMESTER IV & VI OBE EXAMINATION - JUNE 2021

Students of <u>Semester IV, VI & EX</u> who have applied for <u>ER / Improvement</u> of their <u>Sem. II, IV & VI</u> Papers are required to pay Your <u>Exam. Fees</u> on the <u>College Portal</u> Latest by <u>3rd June 2021.</u> as per instructions given below:-

How to pay Online Examination Fee?

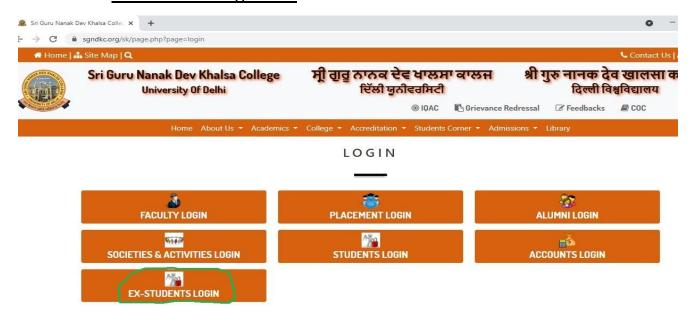
Steps for pay online Examination Fee:

Note: - Latest Mark Sheet Upload is Compulsory for Pay Fee

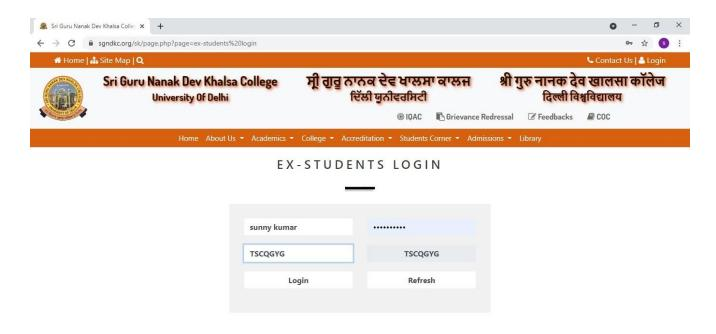
1. Go to College Website sgndkc.org, then click Login Tab



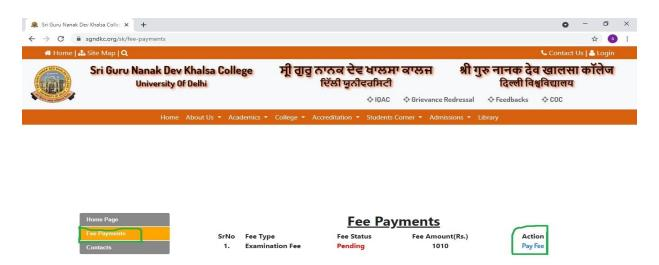
2. Click Ex-Students Login Tab



3. In Ex-Students Login Page, Enter Your Full Name in User Name Box, Enter your Roll No. (Exam Roll No for EX Students & Class Roll No. for Regular Students) in Password Box, & Enter Captcha code (shown Right), Then Press Login, (for Example Your Name is Sunny Kumar & Roll No is 12345678901, Your User Name is Sunny kumar & Password is 12345678901)

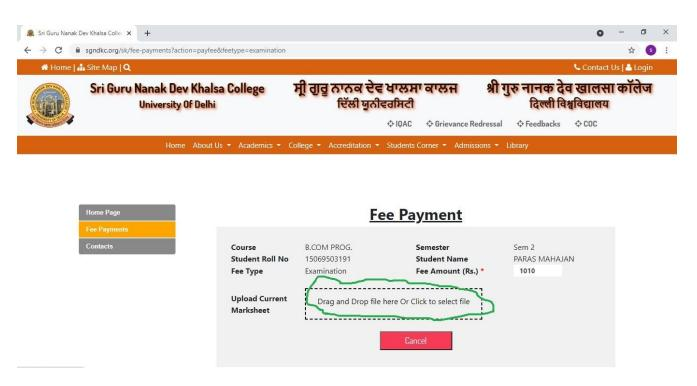


4. After Login Click **Fee Payments** Tab, then click **Pay Fee Button**



5. Check Your Details i.e. Course, SEM, Roll No. Name & Fee Amount, <u>Upload</u>

<u>Your Latest Mark Sheet</u> Then Click <u>Pay</u> (Mark Sheet Upload is Compulsory)



- 6. Choose Payment Mode, i.e. <u>Credit Card</u> or <u>Net Banking</u>, Enter your <u>Credit</u> <u>card or Net banking</u> details then click <u>Pay</u>, After Payment is done, Fee status will show as <u>Paid</u>, Click Print Slip.
- 7. Send Fee Slip at exam2021@sgndkc.du.ac.in

(Dr. Gurmohinder Singh) Oftg. Principal.