

SRI GURU NANAK DEV KHALSA COLLEGE

(UNIVERSITY OF DELHI) Dev Nagar, New Delhi-110005.

Phone: 28729399 Fax: 011-28728909 E-mail: principal @sgndkc.du.ac.in

Ref. No._____ Dated:-____

NOTICE SEM. VI EXAMINATION - 2020

Students of <u>Semester VI</u> who have applied for Improvement of their <u>Sem. IV</u> **Papers** are required to pay Rs. 400/- towards <u>Exam. Fees</u> on the <u>College</u> <u>Portal</u> as per instructions given below :-

How to pay Online Examination Fee?

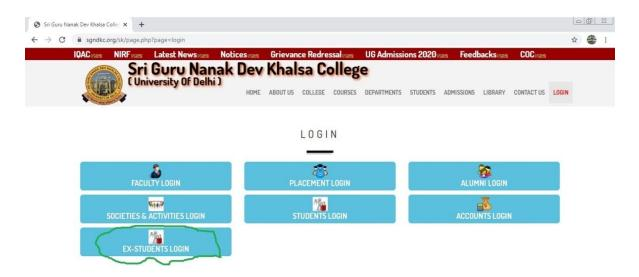
Steps for pay online Examination Fee:

Note: - Latest Mark Sheet Upload is Compulsory for Pay Fee

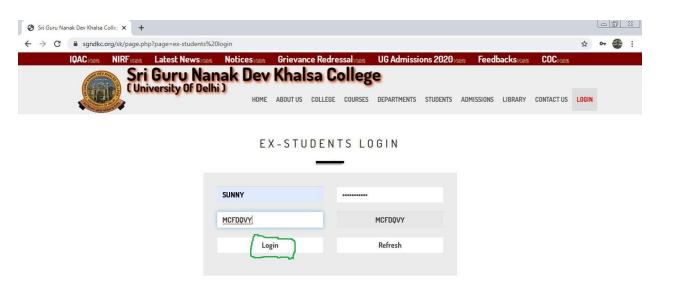
1. Go to College Website **sgndkc.org** , then click **Login tab**



2. Click Ex-Students Login Tab



3. In Ex-Students Login Page, <u>Enter Your Name in User Name Box</u>, <u>Enter your Examination Roll no. in Password Box</u>, & <u>Enter Captcha code</u> (shown Right), Then Press <u>Login</u>, (for Example Your Name is Sunny & Exam Roll No is 12345678901, Your User Name is Sunny & Password is 12345678901)

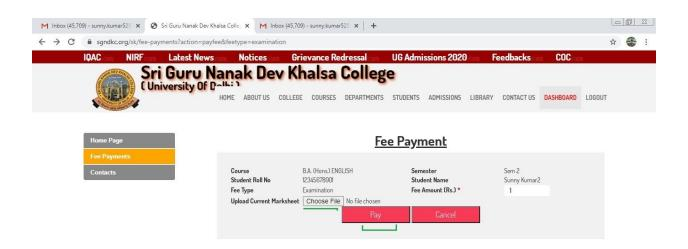


4. After Login Click Fee Payments Tab, then click Pay Fee Button



5. Check Your Details i.e. Course, SEM, Roll No. Name & Fee Amount, <u>Upload</u>

<u>Your Latest Mark Sheet</u> Then Click <u>Pay</u> (Mark Sheet Upload is Compulsory)



- 6. Choose Payment Mode, i.e. <u>Credit Card</u> or <u>Net Banking</u>, Enter your <u>Credit</u> <u>card or Net banking</u> details then click <u>Pay</u>, After Payment is done, Fee status will show as <u>Paid</u>, Click Print Slip.
- 7. Send Fee Slip at exam2020@sgndkc.du.ac.in

(Dr. Gurmohinder Singh) Oftg. Principal.